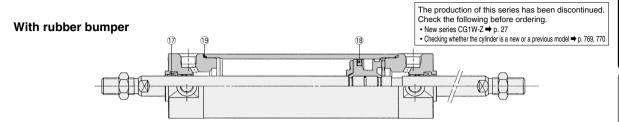
CG1W Series


ø40. ø50. ø63 ø80, ø100



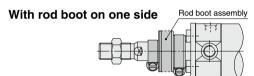
Construction



With air cushion



* The numbers correspond with those in the "Construction" of the CG1W series in the Web Catalog



With rod boot on both sides Rod boot assembly



* Replaceable with the rod boot assembly For details on replacement part numbers, refer to page 244.

Seal Kit List

| No. | Description | Material | Note |
|-----|-----------------------|----------|------|
| 17 | Rod seal | | |
| 18 | Piston seal | | |
| 19 | Tube gasket | NBR | |
| 20 | Valve seal | | |
| 21) | Valve retainer gasket | | |

Disassembly/Replacement

1. Do not replace the bushings.

The bushings are press-fit. To replace them, they must be replaced together with the cover assembly.

2. To replace a seal, apply grease to the new seal before installing it.

If the cylinder is put into operation without applying grease to the seal, it could cause the seal to wear significantly, leading to premature air leakage.

3. Cylinders with ø50 or larger bore sizes cannot be disassembled.

When disassembling cylinders with bore sizes ø20 through ø40, grip the double flat part of either the rod cover with a vise and loosen the other side with a wrench or a monkey wrench, etc., and then remove the cover. When re-tightening, tighten approximately 2 degrees more than the original position.

(Cylinders with ø50 or larger bore sizes are tightened with a large tightening torque and cannot be disassembled. If disassembly is required, please contact SMC.)

Replacement Parts: Seal Kit

| riepiacement rants. Cear Kit | | | | | | | |
|------------------------------|------------|-------------|--|--|--|--|--|
| Bore size (mm) | Part no. | Contents | | | | | |
| With rubber bumper | | | | | | | |
| 20 | CG1WN20-PS | | | | | | |
| 25 | CG1WN25-PS | Set of nos. | | | | | |
| 32 | CG1WN32-PS | 17, 18, 19 | | | | | |
| 40 | CG1WN40-PS | | | | | | |

With air cushion

| | ······· an outline. | | | | | |
|---|---------------------|------------|--------------------|--|--|--|
| | 20 | CG1WA20-PS | | | | |
| | 25 | CG1WA25-PS | Set of nos. | | | |
| Ī | 32 | CG1WA32-PS | 17, 18, 19, 20, 21 | | | |
| | 40 | CG1WA40-PS | 1 | | | |

Note) Order with a part number for each type and bore size.

The seal kit includes a grease pack (10 g).

Order with the following part number when only the grease pack is required.

Grease pack part no.: GR-S-010 (10 g)